IPC_G6102-B5020P20D1806 Release Notes

Zhejiang Uniview Technologies Co., Ltd

IPC_G6102-B5020P20D1806 Release Notes

Keywords: Version information, version upgrade

Abstract: This document provides detailed version information and upgrade procedure for

IPC_G6102-B5020P20D1806.

Acronym:

Acronym	Full Name
IPC	IP Camera

Content

1 Version Information	3
1.1 Version Number·····	3
1.2 Release History ·····	3
1.3 Version Mapping Table·····	3
2 Feature and Change Description ·····	4
3 Version Upgrade Description ·····	7
4 Version Upgrade Procedure ·····	7
4.1 Upgrade Overview·····	7
4.1.1 Version Upgrade Environment·····	7
4.2 Upgrade Procedure ·····	7
4.2.1 Upgrade Through the Web ······	7

1 Version Information

1.1 Version Number

IPC_G6102-B5020P20D1806

1.2 Release History

Table 1 Released versions

Version No.	Basic Version No.	Released On	Remarks
IPC_G6102-B5020P20D1806	IPC_G6102-B5020P10D1806	2018-11-09	improved release

1.3 Version Mapping Table

Table 2 Version mapping table

Product Mapping Item	Version No. (For External)
NVR	B3226P01/ B3407P16/B5126P01/B3126P01

Table 3 Product models and corresponding versions

Product Series	IPC Series
	IPC2124SR3、IPC324ER3、 IPC3614SR3、IPC314SR、IPC2122SR3、IPC742SR9、IPC744SR5、IPC3612ER3、IPC322SR3、IPC2222SR5、IPC2224SR5、IPC3634ER3、IPC814SR、IPC3614LR3、IPC324LR3、IPC2124LR3、IPC3635ER3、IPC3235ER3、IPC2325EBR5、SC-3125F、SC-3145FWD、SC-3745FWD、SC-2025、SC-2045WD、SC-2645FWD、IPC2125SR3、IPC325ER3、IPC2124ER3、IPC2322EBR5、IPC2222EBR5、IPC2328SBR5
	IPC2124SR3 series: IPC2124SR3-DPF36、IPC2124SR3-DPF60、IPC2124SR3-DPF120
	IPC2124SR3-DPF36-16G、IPC2124SR3-DPF60-16G、IPC2124SR3-APF40、IPC2124SR3-APF60
	IPC324ER3 series: IPC324ER3-DVPF28、IPC324ER3-DVPF36、IPC324ER3-DVPF60
	IPC3614SR3 series:IPC3614SR3-DPF28、IPC3614SR3-DPF36、IPC3614SR3-DPF60
Series	IPC3614SR3-DPF28M、IPC3614SR3-DPF36M、IPC3614SR3-DPF60M
Models	IPC314SR series: IPC314SR-DVPF28、IPC314SR-DVPF36
	IPC2122SR3 series: IPC2122SR3-UPF36、IPC2122SR3-UPF40、IPC2122SR3-UPF60、IPC2122SR3-PF40-B、IPC2122SR3-PF60-B
	IPC742SR9 series: IPC742SR9-PZ30-32G
	IPC744SR5 series: IPC744SR5-PF40-32G、IPC744SR5-PF60-32G
	IPC3612ER3 series: IPC3612ER3-PF28-B、IPC3612ER3-PF40-B、IPC3612ER3-PF60-B
	IPC322SR3 series: IPC322SR3-DVSPF28-B、IPC322SR3-DVSPF40-B、
	IPC322ER3-DUVPF28-B、IPC322ER3-DUVPF40-B、IPC322SR3-UVPF28-B、IPC322SR3-UVPF40-B
	IPC2222SR5 series: IPC2222SR5-UPF40-B、IPC2222SR5-UPF60-B
	IPC2224SR5 series: IPC2224SR5-PF40-B、IPC2224SR5-PF60-B、IPC2224SR5-UPF40-B、

	IPC2224SR5-UPF60-B			
	IPC3634ER3 series: IPC3634ER3-DPZ28			
	IPC814SR series:IPC814SR-DVSPF16、IPC814SR-DVPF16			
	IPC3614LR3 series:IPC3614LR3-PF28、IPC3614LR3-PF40			
	IPC324LR3 series:IPC324LR3-VSPF28、IPC324LR3-VSPF40			
	IPC2124ER3 series:IPC2124ER3-DPF40、IPC2124ER3-DPF60			
	IPC2124LR3 series:IPC2124LR3-PF40、IPC2124LR3-PF60			
	IPC3235ER series: IPC3235ER3-DUVZ			
	IPC2325EBR5 series: IPC2325EBR5-DUPZ、IPC2325EBR5-DUPZ28、IPC2325EBR5-DUPZ-NB1			
	IPC3635ER3 series: IPC3635ER3-DUPZ、IPC3635ER3-DUPZ28			
	SC-3125F series: SC-3125F-IS-F28、SC-3125F-IS-F40			
	SC-3145FWD series: SC-3145FWD-I-F28、SC-3145FWD-I-F40			
	SC-3745FWD series: SC-3745FWD-IZ			
	SC-2045WD series: SC-2045WD-IS-F40、SC-2045WD-IS-F60			
	SC-2645FWD series: SC-2645FWD-IZ			
	IPC2125SR3 series: IPC2125SR3-ADUPF40、IPC2125SR3-ADUPF60			
	IPC325ER3 series: IPC325ER3-DUVPF28、IPC325ER3-DUVPF40、IPC3615ER3-ADUPF28M、IPC3615ER3-ADUPF40M、IPC3235ER3-DUVZ、IPC3235ER3-DUVZ28			
	IPC2322EBR5 series: IPC2322EBR5-HDUPZ			
	IPC2328SBR5 series: IPC2328SBR5-DPZ-NB1			
	IPC2222EBR5 series: IPC2222EBR5-HDUPF40、IPC2222EBR5-HDUPF60			
Target file name	IPC_G6102-B5020P20D1806.zip			

2 Feature and Change Description

P20D1806:

Item	Feature	Description
Newly added	Privacy policy	Show privacy policy at user's first login.
features	Privacy policy	Show privacy policy at user's first login.
Improved	None	None
features	None	Notie
Deleted	None	None
features	None	None

P10D1806:

Item	Feature	Description
Nowly added	Onvif Profile T	Profile T supported.
Newly added features	Heat map for 4MP	Heat map for 4MP fisheye camera with connected
leatures	fisheye camera	NVR.(fisheye camera)
	Add device by	With a strong device password, Quick Add allows you to add
	scanning without	device by scanning QR code without a cloud account.
Improved	cloud account	
features	Improved people	1、In people counting configuration, the improved interface
leatures	counting&face	allows you to set the max. /min. object size by drawing.
	detection	2、Inface detection configuration,the improved interface
	configuration	allows you to set themin. pupillary distance by drawing.
Deleted	None	None
features	NOTIE	Notic

D1806:

Item	Feature	Description
Newly added features	New add model	IPC2325EBR5-DUPZ-NB1、IPC2328SBR5-DPZ-NB1
	Four-corner frame for face detection	The face detection frame is changed from full frame to four-corner frame.
Improved features	Add condition of use for U-Code	When the capture mode is more than 30 frames per sec, U-Code cannot be configured for main stream, sub stream and third stream.
	More live view channels	Up to 35 concurrent live view windows are supported on the same PC.
Deleted features	Delete face tracking line	After enabling face detection and intelligent mark, the target is tracked by detection frame, with the tracking line deleted.

P30D1803:

None.

P20D1803:

Item	Feature	Description
N. I. II. I	Live view without plugin	Play H.264 video without plug-in.
Newly added features	New port mapping type	Added the HTTPS port on the port mapping page.
	New protocol	SNMP
Improved	SD card recording	Fast forward/rewind, and control progress by dragging the
features	playback	timeline.
Deleted features	None	None

P10D1803:

Item	Feature	Description
Newly added	Voice tracking for fisheye	Voice tracking is now available on the Web for fisheye cameras: the image nearest to the sound source is highlighted with red borders on the screen.
features	features New smart Object lef	Object left behind and object removed.
	New add models	IPC2325EBR5-DUPZ-NB1、IPC2328SBR5-DPZ-NB1
Improved features	Cross line detection	Lower false alarm rate in cross line detections.
	Snapshot resolution	Snapshot resolution selectable.
Deleted features	Duration	Deleted the Duration parameter from the Motion Detection page.
	Original Image Clarity	Original Image Clarity is deleted from image parameters.

3 Version Upgrade Description

- Version B5010D1510 supports normal upgrade.B5010D1510 and later versions cannot be downgraded to earlier versions, e.g., B5009D1509. If version downgrade is really required, contact our customer service staff.
- 2. Reversion to P10D1604 or earlier is not allowed once the firmware is upgraded to P12D1611 or later. Contact our technical support if reversion is necessary in an exceptional case.

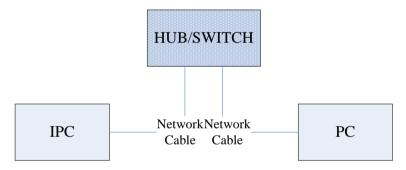
4 Version Upgrade Procedure

4.1 Upgrade Overview

4.1.1 Version Upgrade Environment

1. Network Architecture for Upgrade

Figure 1 Network architecture

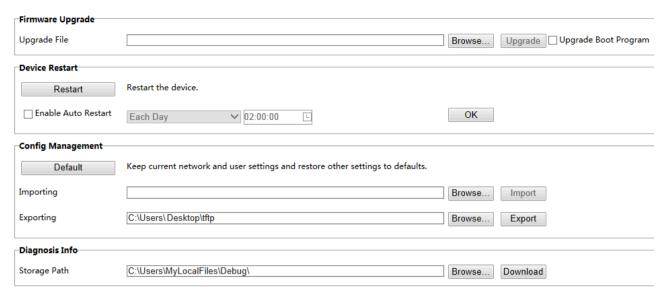


As shown in this figure, the version files are stored on the PC that is connected to the IPCs through the network.

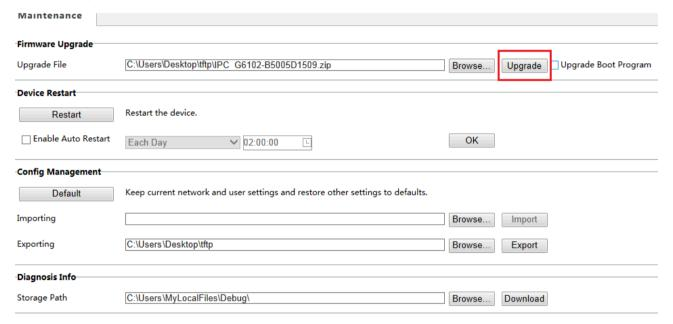
4.2 Upgrade Procedure

4.2.1 Upgrade Through the Web

- (1) Log in to the Web interface as **admin** (default password: 123456).
- (2) Click **Setup > System > Maintenance**. The **Maintenance** page is displayed.



(3) Click **Browse** in the **Firmware Upgrade** area. In the **Select** dialog box that appears, select the upgrade file package, for example, IPC_G6102 -XXXXX.zip, and then click **Open**.



- (4) Click **Upgrade**. You cannot operate on other pages during the upgrade process.
- (5) Wait till the upgrade is completed. A message appears to indicate successful upgrade and prompt you to log in again after the device restarts.

^{© 2014-2018,} Zhejiang Uniview Technologies Co., Ltd. All Rights Reserved.

No part of this manual may be reproduced or transmitted in any form or by any means without priorwritten consent of Zhejiang Uniview Technologies Co., Ltd.

The information in this manual is subject to change without notice.