IPC_HCMN2103-B0021P30D1803 Release Notes

Zhejiang Uniview Technologies Co., Ltd

IPC_HCMN2103-B0021P30D1803 Release Notes

Keywords: Version information, version upgrade

Abstract: This document provides detailed version information and upgrade procedure for IPC_HCMN2103-B0021P30D1803.

Acronym:

Acronym	Full Name
IPC	IP Camra

Content

1 Version Information	3
1.1 Version Number·····	3
1.2 Release History ·····	3
1.3 Version Mapping Table·····	3
2 Feature Change Description · · · · · · · · · · · · · · · · · · ·	4
3 Version Upgrade Description ·····	5
4 Version Upgrade Procedure ······	5
4.1 Upgrade Overview·····	5
4.1.1 Version Upgrade Environment·····	5
4.1.2 Version Upgrade Modes·····	6
4.2 Upgrade Procedure ······	6
4.2.1 Upgrade Through the Web ······	6

1 Version Information

1.1 Version Number

IPC_HCMN2103-B0021P30D1803

1.2 Release History

Table 1 Released versions

Version No.	Basic Version No.	Released On	Remarks
IPC_HCMN2103-B0021P30D1803	IPC_HCMN2103-B0021P12D1803	2018-8-3	Improved relese

1.3 Version Mapping Table

Table 2 Version mapping table

Product Mapping Item	Version No. (For External)
NVR	B3223P30/ B5125P15

Table 3 Product models and corresponding versions

Product Series	IPC Series	
Series	IPC6252SR,IPC6253SR, IPC252ERA, IPC6252SFW, IPC6222ER, IPC6252SL, IPC6852SR	
	IPC6252SR Series: IPC6252SR-X22U、IPC6252SR-X22UG、IPC6252SR-X33U	
	IPC6253SR Series: IPC6253SR-X33	
	IPC6252SFW Series: IPC6252SFW-X22U	
Models	IPC252ERA Series: IPC252ERA-X22DUG、IPC252ERA-X22DUP	
Wodolo	IPC6222E Series: IPC6222ER-X20P-B 、IPC6222ER-X20-B 、IPC6222ER-X30P-B	
	IPC6222ER-X30-B、IPC6222E-X33UP	
	IPC6252SL series: IPC6252SL-X33UP	
	IPC6852SR series: IPC6852SR-X44U、IPC6852SR-X38UG	
Target file name	IPC_HCMN2103-B0021P30D1803.zip	

2 Feature Change Description

P30D1803:

None.

P20D1803:

Item	Feature	Description
Navily added	Live view without plugin	Play H.264 video without plug-in.
features	New port mapping type	Added the HTTPS port on the port mapping page.
	New protocol	SNMP
Improved	SD card recording	Fast forward/rewind, and control progress by dragging the
features	playback	timeline.
Deleted features	None	None

P10D1803:

Item	Feature	Description
Newly added	New smart	Object left behind and object removed.
features	features	
	Cross line	Lower false alarm rate in cross line detections.
Improved	detection	20 Well false diaminate in cross line detections.
features	Snapshot	Snapshot resolution selectable.
	resolution	Shapshot resolution selectable.
	5	Deleted the Duration parameter from the Motion Detection
Deleted	Duration	page.
features	Original Image	Original Image Clarity is deleted from image parameters.
Clarity	Original image Clarity is deleted from image parameters.	

P20D1711:

Item	Feature	Description
Newly added	Ucode	Sub and third streams support U-code.
features	Image collection	Added 720P for 2MP models, and 960P for 3MP models.
Improved	None	None
features		
Deleted	None	None
features		Notic

P11D1711:

Item	Feature	Description
Newly	Operation status	1.Deleted edge storage info on the Basic Info page.
added		2.Added storage resource status info on the Storage page to
features		display different SD card status such as "No card, Normal,
		Uninitialized, Fault".
Improved	People counting	Added statistical type settings and support the counting of people
features		entered and left.
Deleted	Password	Removed the Save Password setting on the login page.
features		

3 Version Upgrade Description

- Version B5010D1510 supports normal upgrade.B5010D1510 and later versions cannot be downgraded to earlier versions, e.g., B5009D1509. If version downgrade is really required, contact our customer service staff.
- 2. Reversion to P10D1604 or earlier is not allowed once the firmware is upgraded to P12D1611 or later. Contact our technical support if reversion is necessary in an exceptional case.

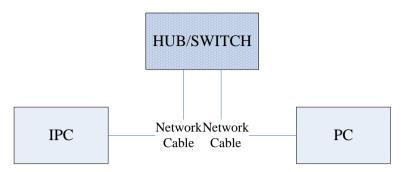
4 Version Upgrade Procedure

4.1 Upgrade Overview

4.1.1 Version Upgrade Environment

1. Network Architecture for Upgrade

Figure 1 Network architecture



As shown in this figure, the version files are stored on the PC that is connected to the IPCs through the network.

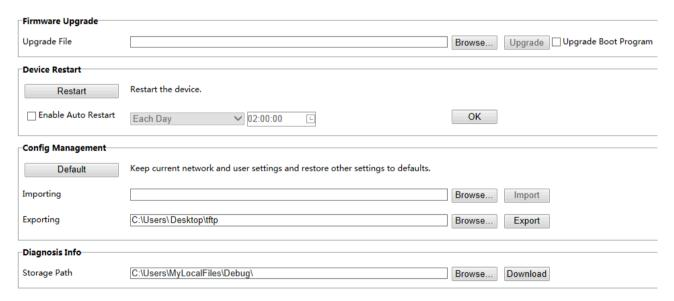
4.1.2 Version Upgrade Modes

You can upgrade through the Web.

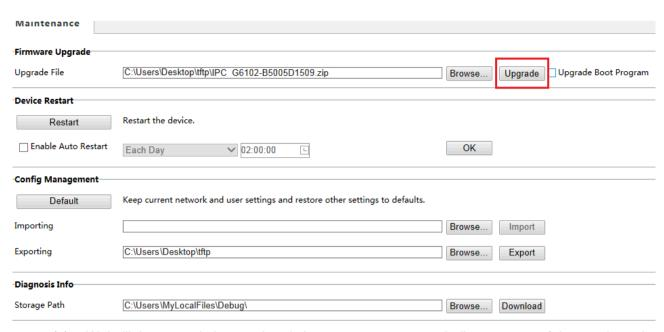
4.2 Upgrade Procedure

4.2.1 Upgrade Through the Web

- (1) Log in to the Web interface as **admin** (default password:123456).
- (2) Click **System > Maintenance**. The **Maintenance** page is displayed.



- (3) Click **Browse** in the **Firmware Upgrade** area. In the **Select** dialog box that appears, select the upgrade file package, for example, IPC_HCMN2103-XXXXX.zip, and then click **Open**.
- (4) Click **Upgrade**. You cannot operate on other pages during the upgrade process.



(5) Wait till the upgrade is completed. A message appears to indicate successful upgrade and prompt you to log in again after the device restarts.

No part of this manual may be reproduced or transmitted in any form or by any means without prior written consent of Zhejiang Uniview Technologies Co., Ltd.

The information in this manual is subject to change without notice.