IPC_G6102-B5013P61D1611 Release Notes

Zhejiang Uniview Technologies Co., Ltd

IPC_G6102-B5013P61D1611 Release Notes

Keywords: Version information, version upgrade

Abstract: This document provides detailed version information and upgrade procedure for

IPC_G6102-B5013P61D1611.

Acronym:

Acronym	Full Name
IPC	IP Camera

Content

1 Version Information	3
1.1 Version Number ·····	3
1.2 Release History	3
1.3 Version Mapping Table······	
2 Feature and Change Description ······	3
3 Version Upgrade Procedure ·····	3
3.1 Upgrade Overview·····	3
3.1.1 Version Upgrade Environment······	3
3.2 Upgrade Procedure ······	4
3.2.1 Upgrade Through the Web	4

1 Version Information

1.1 Version Number

IPC_G6102-B5013P61D1611

1.2 Release History

Table 1 Released versions

Version No.	Basic Version No.	Released On	Remarks
IPC_G6102-B5013P61D1611	NA	2017-1-20	Initial release

1.3 Version Mapping Table

Table 2 Version mapping table

Product Mapping Item Version No. (For External)	
NVR201-04LP	R2318P01
NVR202-08EP	R2318P01

Table 3 Product models and corresponding versions

Product Series	IPC Series	
Series	IPC814SR	
Models	IPC814SR series: IPC814SR-DVSPF16, IPC814SR-DVPF16	
Target file name	IPC_G6102-B5013P61D1611.zip	

2 Feature and Change Description

None.

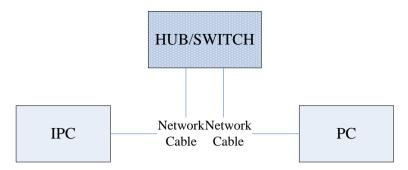
3 Version Upgrade Procedure

3.1 Upgrade Overview

3.1.1 Version Upgrade Environment

1. Network Architecture for Upgrade

Figure 1 Network architecture

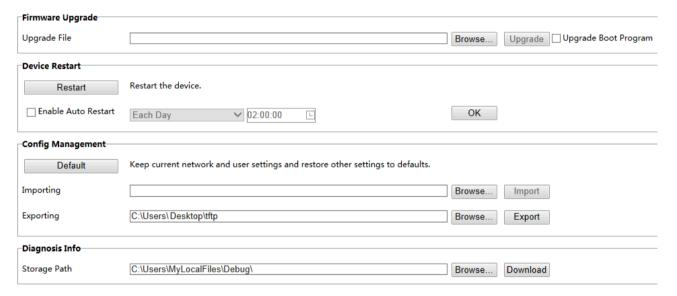


As shown in this figure, the version files are stored on the PC that is connected to the IPCs through the network.

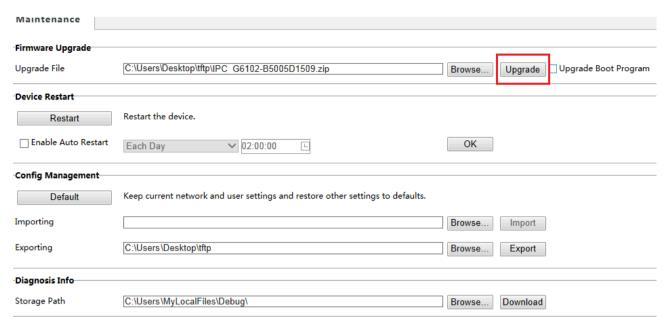
3.2 Upgrade Procedure

3.2.1 Upgrade Through the Web

- (1) Log in to the Web interface as admin (default password: 123456).
- (2) Click Setup > System > Maintenance. The Maintenance page is displayed.



(3) Click **Browse** in the **Firmware Upgrade** area. In the **Select** dialog box that appears, select the upgrade file package, for example, IPC_G6102 -XXXXX.zip, and then click **Open**.



- (4) Click **Upgrade**. You cannot operate on other pages during the upgrade process.
- (5) Wait till the upgrade is completed. A message appears to indicate successful upgrade and prompt you to log in again after the device restarts.

© 2014-2017, Zhejiang Uniview Technologies Co., Ltd. All Rights Reserved.

No part of this manual may be reproduced or transmitted in any form or by any means without prior written consent of Zhejiang Uniview Technologies Co., Ltd.

The information in this manual is subject to change without notice.