GIPC-B6102.26.36.200909 Release Notes

Zhejiang Uniview Technologies Co., Ltd

GIPC-B6102.26.36.200909Release Notes

Keywords: Version information, version upgrade

Abstract: This document provides detailed version information and upgrade procedure

forGIPC-B6102.26.36.200909.

Acronym:

Acronym	Full Name
IPC	IP Camera

Content

1 Version Information	3
1.1 Version Number ·····	3
1.2 Release History ·····	3
1.3 Version Mapping Table·····	3
2 Feature and Change Description ······	4
3 Version Upgrade Description ·····	14
4 Version Upgrade Procedure ······	14
4.1 Upgrade Overview·····	- 14
4.1.1 Version Upgrade Environment·····	- 14
4.2 Upgrade Procedure ······	· 15
4.2.1 Upgrade Through the Web ·····	· 15

1 Version Information

1.1 Version Number

GIPC-B6102.26.36.200909

1.2 Release History

Table1Released versions

Version No.	Basic Version No.	Released On	Remarks
GIPC-B6102.26.36.200909	GIPC-B6102.26.35.200810	2020-9-18	improved release

1.3 Version Mapping Table

Table2 Version mapping table

Product Mapping Item	Version No. (For External)
	B3111.29.5.200318/B3605P10/B3401.18.30.200106/
NVR	B5201.3.16.200120/B1217.29.5.200318

Table3Product models and corresponding versions

Product Series	IPC Series		
	IPC2124SR3、IPC324ER3、 IPC3614SR3、IPC314SR、IPC2122SR3、IPC742SR9、IPC744SR5、IPC3612ER3、IPC322SR3、IPC2222SR5、IPC2224SR5、IPC3634ER3、IPC814SR、IPC3614LR3、IPC324LR3、IPC2124LR3、IPC3635ER3、IPC3235ER3、IPC2325EBR5、SC-3125F、SC-3145FWD、SC-3745FWD、SC-2025、SC-2045WD、SC-2645FWD、IPC2125SR3、IPC325ER3、IPC2124ER3、IPC2322EBR5、IPC2222EBR5、IPC2328SBR5		
	IPC2124SR3 series: IPC2124SR3-DPF36、IPC2124SR3-DPF60、IPC2124SR3-DPF120		
	IPC2124SR3-DPF36-16G、IPC2124SR3-DPF60-16G、IPC2124SR3-APF40、IPC2124SR3-APF60		
	IPC324ER3 series: IPC324ER3-DVPF28、IPC324ER3-DVPF36、IPC324ER3-DVPF60		
Series	IPC3614SR3 series:IPC3614SR3-DPF28、IPC3614SR3-DPF36、IPC3614SR3-DPF60		
Models	IPC3614SR3-DPF28M、IPC3614SR3-DPF36M、IPC3614SR3-DPF60M		
	IPC314SRseries: IPC314SR-DVPF28、IPC314SR-DVPF36		
	IPC2122SR3 series: IPC2122SR3-UPF36、IPC2122SR3-UPF40、IPC2122SR3-UPF60、IPC2122SR3-PF40-B、IPC2122SR3-PF60-B		
	IPC742SR9 series: IPC742SR9-PZ30-32G		
	IPC744SR5 series: IPC744SR5-PF40-32G、IPC744SR5-PF60-32G		
	IPC3612ER3 series: IPC3612ER3-PF28-B、IPC3612ER3-PF40-B、IPC3612ER3-PF60-B		
	IPC322SR3 series: IPC322SR3-DVSPF28-B、IPC322SR3-DVSPF40-B、IPC322ER3-DUVPF28-B、IPC322ER3-UVPF28-B、IPC322SR3-UVPF40-B		
	IPC2222SR5 series: IPC2222SR5-UPF40-B、IPC2222SR5-UPF60-B		

IPC2224SR5 series: IPC2224SR5-PF40-B、IPC2224SR5-PF60-B、IPC2224SR5-UPF40-B、IPC2224SR5-UPF60-B

IPC3634ER3 series:IPC3634ER3-DPZ28

IPC814SR series: IPC814SR-DVSPF16、IPC814SR-DVPF16

IPC3614LR3 series:IPC3614LR3-PF28、IPC3614LR3-PF40

IPC324LR3 series:IPC324LR3-VSPF28、IPC324LR3-VSPF40

IPC2124ER3 series:IPC2124ER3-DPF40、IPC2124ER3-DPF60

IPC2124LR3 series: IPC2124LR3-PF40、IPC2124LR3-PF60

IPC3235ER series: IPC3235ER3-DUVZ

IPC2325EBR5 series: IPC2325EBR5-DUPZ IPC2325EBR5-DUPZ28

IPC2325EBR5-DUPZ-NB1

IPC3635ER3 series: IPC3635ER3-DUPZ IPC3635ER3-DUPZ28

SC-3125F series: SC-3125F-IS-F28 SC-3125F-IS-F40

SC-3145FWD series: SC-3145FWD-I-F28、SC-3145FWD-I-F40

SC-3745FWD series: SC-3745FWD-IZ

SC-2045WD series: SC-2045WD-IS-F40 SC-2045WD-IS-F60

SC-2645FWD series: SC-2645FWD-IZ

IPC2125SR3 series: IPC2125SR3-ADUPF40、IPC2125SR3-ADUPF60

IPC325ER3 series: IPC325ER3-DUVPF28、IPC325ER3-DUVPF40、

IPC3615ER3-ADUPF28M、IPC3615ER3-ADUPF40M、IPC3235ER3-DUVZ、

IPC3235ER3-DUVZ28

IPC2322EBR5 series: IPC2322EBR5-HDUPZ

IPC2328SBR5 series: IPC2328SBR5-DPZ-NB1

IPC2222EBR5 series: IPC2222EBR5-HDUPF40、IPC2222EBR5-HDUPF60

Target file name

GIPC-B6102.26.36.200909.zip

2 Feature and Change Description

P36D1911

None

P35D1911

None

P32D1911

Item	Feature	Description
Newly added features	Differentiate alarm recordings	When recordings are stored on the on-board SD card, alarm recordings are displayed in red on playback progress bar.
Improved features	Formatting required for first time use of SD card	To improve system stability, the user will be prompted to format the SD card if the SD card is used for the first time on Uniview's camera.
Deleted features	None	None

P21D1911

None

P10D1911

Item	Feature	Description
	ANR of structured info	Camera on-board TF card supports ANR of structured
		info.
	NAS image storage	Support NAS storage of images. In factory defaults, 85%
Newly added		of NAS capacity is allocated to video and 15% to images.
features	HTTPS	Device HTTPS stream conforms to ONVIF.
	IPv6	Device IPv6 stream conforms to ONVIF.
	Version naming rules	Device version naming rules includes time information.
	version naming rules	Example: QIPC-B1203.11.10.200402.
Deleted	None	None
features	None	Notie

P20D1907

Item	Feature	Description
	Sync with cloud server time	Support syncing camera time with cloud server.
	GA/T1400 protocol	 Add a platform communication type: GA/T1400(DFWL). Server ID will be required when GA/T1400(DFWL) is selected. The camera gets online on the VM after the parameters are configured.
	TF card health status monitoring	Display memory card health index in Storage page if the TF card supports health monitoring.
Newly added features	Longitude and latitude	 Add longitude and latitude settings in System > Device Info; add Device Latitude and Longitude Coordinates on OSD configurations page. For GPS-supported cameras, the coordinates on Device Info page can be configured on the condition that Sensing Data Source is set to Manual.
	Language options	Provides multiple language options on the login page.
	Box camera lens	Support zoom and focus by motorized zoom lens control of P-ZOOM, P-FOCUS and P-IRIS.
Improved features	Intelligent server port	Intelligent server port range: 1-65535.
	Server port	Server port range changes from 80-65535 to 1-65535.
Deleted features	None	None

P10D1907 :

Item	Feature	Description
Newly added features	Strong password login	IP camera requires a strong password 1. After default password is entered at first login, a pop-up window leads the user to change the password, and only accepts a strong password. 2. Requires the user to change password if a weak or medium password is used to login. 3. A strong password is required when changing password. 4. Friendly password mode is removed. 5. A strong password shall include at least nine characters comprising all three types: digits, letters, and special characters. Both uppercase and lowercase letters are supported. 6. The default password changes to 123456 (admin was supported previously).
	Alarm cleared	IP camera supports intrusion detection cleared and scene change alarm cleared Intrusion detection cleared: a red box shows after an object enters the area, and the box changes into green after the object leaves, and the camera reports alarm cleared. Scene change detection: after scene change is detected, the camera reports alarm cleared in 3 to 4 seconds.
	BNC video OSD	Support OSD on BNC video. OSD info displays on the Web interface live view and BNC video simultaneously.

Item	Feature	Description
Improved features	Storage Policy page improved	Improved Storage Policy page: Off changes to Alarm Recording Only Manual Storage changes to Manual and Alarm Recording Planned Storage changes to Scheduled and Alarm Recording Alarm configuration page of both Smart and normal alarms
	Alarm configuration page improved	improved Separate Rule Settings, Trigger Actions and Plan settings in the configuration page.
	Post-Record time	The minimum Post-Record time changes to 5s. The minimum Post-Record time changes from 30s to 5s, and the maximum remains 1800s.
	Main stream resolution	The main stream resolution can be changed independently Previously, to change the resolution of main stream, the user should change the Capture Mode. Currently the resolution can be changed in the Resolution drop down list. When connecting to a third-party platform, the resolution can also be changed on the platform.
Deleted features	None	None

P30D1904:

None

P20D1904:

None

P10D1904:

Item	Feature	Description
	PPPoE	Display the obtained IP address in PPPoE mode.
	SD Card	Support image storage to SD card: 1、By default, 20% of the SD card capacity is allocated for image storage. 2、Support the storage of scheduled snapshots and snapshots taken at set interval. 3、Support the storage of alarm triggered snapshots. 4、In Photo page, snapshots and smart snapshots are displayed in different directories.
Newly added features	Port mapping	Add manual port mapping 1. Mapping mode includes UPnP and Manual. 2. The UPnP mapping mode includes Auto and Manual. The port cannot be configured in Auto UPnP mapping mode. 3. If the mapping mode is Manual, only port configurations are displayed. 4. If port mapping is disabled, all configurations will be hidden.
	Functions without plugin	 Support H.265 video and G.711U audio without plugin. Display the status such as server status, SD card status, and port mapping status when the camera is operated on another web client.
	NAS	Support NAS storage: 1、NAS and SD card are available as the storage medium. 2、After configuring NAS server, the configurations must be saved before the server can be used.
Improved features	Running time	Support clearing the accumulated running time of the camera on NVR.
Deleted features	None	None

P30D1812:

Item	Feature	Description
Newly added features	None	None
Improved features	Log	Includes IR cut switch count in logs to facilitate judgment on its service life.
Deleted features	None	None

P20D1812:

None

P10D1812:

Item	Feature	Description
	Illegal login lock	Add illegal login lock on the Web interface. When enabled,
		the account will be locked after 5 consecutive wrong
		passwords.
	NTP server port	NTP server port configurable.
Name and a second	Add trigger action for	Add CD sound store as in clarms trigger estions
Newly added	intelligent functions	Add SD card storage in alarm trigger actions.
features	SDDP	Add SDDP and Identify settings in Demo page.
	Refresh Storage page	Storage page refreshes after the storage medium is
		formatted.
	Capture mode	5MP/8MP products support 1080P@50fps and
		1080P@60fps.
Improved	Intelligent snapshot	The resolution of intelligent functions triggered snapshots
features		can be configured.
Deleted	None	None
features	None	None

P30D1809:

Item	Feature	Description
Newly added	Dewarping	Add dewarping function(except for fish eye equipment)
features		Add dewarping function(except for fish eye equipment)
Improved	None	None
features	None	None
Deleted	None	None
features	None	Notie

P20D1809:

None.

P10D1809:

Item	Feature	Description
Newly added features	Alarm report to EZVMS over WAN	Alarm report to EZVMS over the WAN.
	Old password required when changing password	Old password is required when changing user password.
	SSL certificate signature algorithm change	The signature algorithm for SSL certificate changes from SHA-1 to SHA-2.
	QoS	Support QoS.
	Open source software licenses	Add open source software licenses on the Basic Info page of Web interface.
Improved features	Record IP and port of operation source in logs	When configuring or managing IPC on platform, NVR or IPC Web interface, the IP address and port number of the operation source will be recorded in IPC logs.
Deleted features	None	None

P30D1806:

None.

P20D1806:

Item	Feature	Description
Newly added features	Privacy policy	Show privacy policy at user's first login.
Improved features	None	None
Deleted features	None	None

P10D1806:

Item	Feature	Description
Newly added	Onvif Profile T	Profile T supported.
Newly added features	Heat map for 4MP	Heat map for 4MP fisheye camera with connected
	fisheye camera	NVR.(fisheye camera)
	Add device by	With a strong device password, Quick Add allows you to add
	scanning without	device by scanning QR code without a cloud account.
Improved	cloud account	
Improved features	Improved people counting&face detection configuration	 In people counting configuration, the improved interface allows you to set the max. /min. object size by drawing. Inface detection configuration, the improved interface allows you to set themin. pupillary distance by drawing.
Deleted features	None	None

D1806:

Item	Feature	Description
Newly added features	New add model	IPC2325EBR5-DUPZ-NB1、IPC2328SBR5-DPZ-NB1
	Four-corner frame for face detection	The face detection frame is changed from full frame to four-corner frame.
Improved features	Add condition of use for U-Code	When the capture mode is more than 30 frames per sec, U-Code cannot be configured for main stream, sub stream and third stream.
	More live view channels	Up to 35 concurrent live view windows are supported on the same PC.
Deleted features	Delete face tracking line	After enabling face detection and intelligent mark, the target is tracked by detection frame, with the tracking line deleted.

P30D1803:

None.

P20D1803:

Item	Feature	Description
Newly added features	Live view without plugin	Play H.264 video without plug-in.
	New port mapping type	Added the HTTPS port on the port mapping page.
	New protocol	SNMP
Improved	SD card recording	Fast forward/rewind, and control progress by dragging the
features	playback	timeline.
Deleted features	None	None

P10D1803:

Item	Feature	Description
Newly added features	Voice tracking for fisheye	Voice tracking is now available on the Web for fisheye cameras: the image nearest to the sound source is highlighted with red borders on the screen.
	New smart features	Object left behind and object removed.
	New add models	IPC2325EBR5-DUPZ-NB1、IPC2328SBR5-DPZ-NB1
Improved features	Cross line detection	Lower false alarm rate in cross line detections.
	Snapshot resolution	Snapshot resolution selectable.
Deleted features	Duration	Deleted the Duration parameter from the Motion Detection page.
	Original Image Clarity	Original Image Clarity is deleted from image parameters.

3 Version Upgrade Description

- Version B5010D1510 supports normal upgrade.B5010D1510 and later versions cannot be downgraded to earlier versions, e.g., B5009D1509. If version downgrade is really required, contact our customer service staff.
- 2. Reversion to P10D1604 or earlier is not allowed once the firmware is upgraded to P12D1611 or later. Contact our technical support if reversion is necessary in an exceptional case.

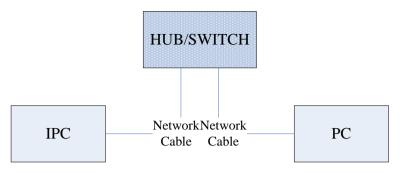
4 Version Upgrade Procedure

4.1 Upgrade Overview

4.1.1 Version Upgrade Environment

1. Network Architecture for Upgrade

Figure 1Network architecture

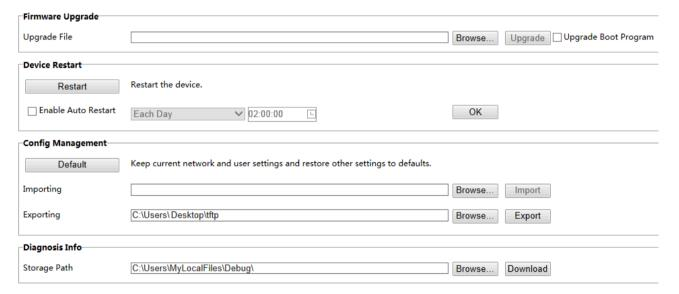


As shown in this figure, the version files are stored on the PC that is connected to the IPCs through the network.

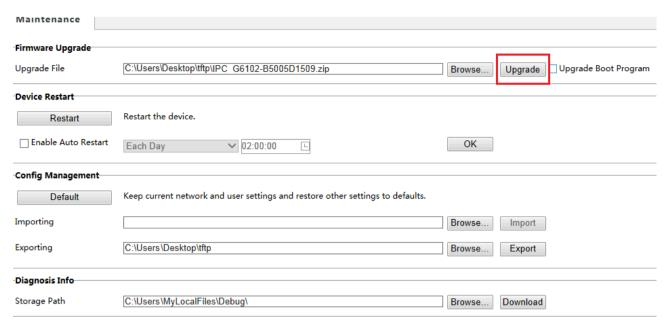
4.2 Upgrade Procedure

4.2.1 Upgrade Through the Web

- (1) Log in to the Web interface as admin (default password: 123456).
- (2) Click Setup>System>Maintenance. The Maintenance page is displayed.



(3) Click **Browse** in the **Firmware Upgrade** area. In the **Select** dialog box that appears, select the upgrade file package, for example, IPC_G6102-XXXXX.zip, and then click **Open**.



- (4) Click **Upgrade**. You cannot operate on other pages during the upgrade process.
- (5) Wait till the upgrade is completed. A message appears to indicate successful upgrade and prompt you to log in again after the device restarts.

^{© 2014-2020,} Zhejiang Uniview Technologies Co., Ltd. All Rights Reserved.

No part of this manual may be reproduced or transmitted in any form or by any means without priorwritten consent of Zhejiang Uniview Technologies Co., Ltd.

The information in this manual is subject to change without notice.