IPC_G6102-B5009D1602 Release Notes

Zhejiang Uniview Technologies Co., Ltd

IPC_G6102-B5009D1602 Release Notes

Keywords: Version information, version upgrade

Abstract: This document provides detailed version information and upgrade procedure for

IPC_G6102-B5009D1602.

Acronym:

Acronym	Full Name
IPC	IP Camera

Content

1 Version Information	3
1.1 Version Number ·····	3
1.2 Release History ·····	3
1.3 Version Mapping Table	3
2 Feature and Change Description ·····	3
2.1 New features ·····	3
2.2 Solved issues ·····	3
3 Version Upgrade Description ·····	4
4 Version Upgrade Procedure ······	4
4.1 Upgrade Overview·····	4
4.1.1 Version Upgrade Environment·····	4
4.2 Upgrade Procedure ·····	4
4.2.1 Upgrade Through the Web ······	4

1 Version Information

1.1 Version Number

IPC_G6102-B5009D1602

1.2 Release History

Table 1 Released versions

Version No.	Basic Version No.	Released On	Remarks
IPC_G6102-B5009D1602	IPC_G6102-B5008P01D1512	2016-3-29	improved release

1.3 Version Mapping Table

Table 2 Version mapping table

Product Mapping Item	Version No. (For External)
NVR-B200-E4@32	B3117
NVR201-08LP	R2317

Table 3 Product models and corresponding versions

Product Series	IPC Series
Series	IPC2124SR3, IPC324ER3, IPC3614SR3, IPC314SR
	IPC2124SR3 series: IPC2124SR3-DPF36,IPC2124SR3-DPF60,IPC2124SR3-DPF120
Models	IPC324ER3 series: IPC324ER3-DVPF28,IPC324ER3-DVPF36,IPC324ER3-DVPF60
	IPC3614SR3 series:
	IPC3614SR3-DPF28,IPC3614SR3-DPF36,IPC3614SR3-DPF60
	IPC3614SR3-DPF28M,IPC3614SR3-DPF36M,IPC3614SR3-DPF60M
	IPC314SR series: IPC314SR-DVPF28,IPC314SR-DVPF36
Target file name	IPC_G6102-B5009D1602.zip

2 Feature and Change Description

2.1 New features

- 1.Flashing screen and poor strong light suppression in IR mode.
- 2.Live view unavailable in ONVIF Device Manager.

2.2 Solved issues

- 1.Added PTZ limit function for PTZ bullet cameras.
- 2.Added Smart Search function.

3. Changed Web/client password policy (Internet weak password access control).

3 Version Upgrade Description

Version B5006D1510 supports normal upgrade. B5006D1510 and later versions cannot be downgraded to earlier versions, e.g., B150801. If version downgrade is really required, contact our customer service staff.

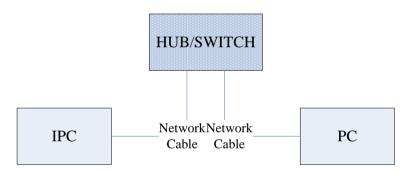
4 Version Upgrade Procedure

4.1 Upgrade Overview

4.1.1 Version Upgrade Environment

1. Network Architecture for Upgrade

Figure 1 Network architecture

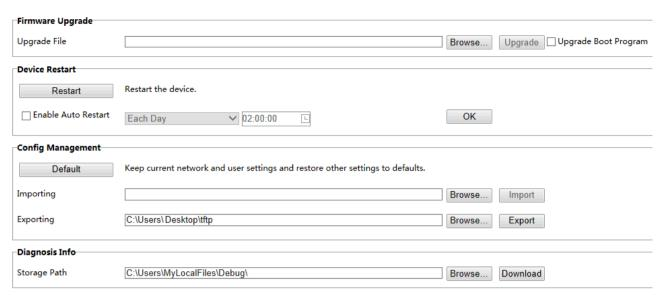


As shown in this figure, the version files are stored on the PC that is connected to the IPCs through the network.

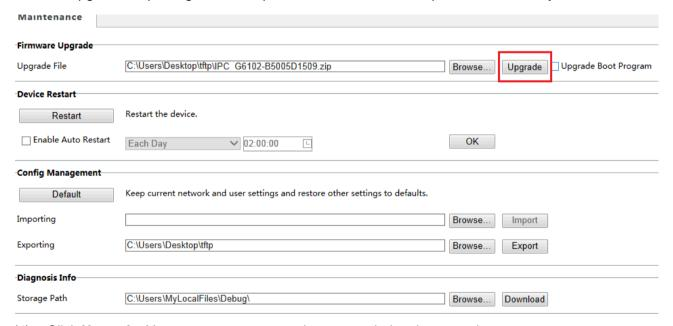
4.2 Upgrade Procedure

4.2.1 Upgrade Through the Web

- (1) Log in to the Web interface as **admin** (default password: 123456).
- (2) Click **Setup > System > Maintenance**. The **Maintenance** page is displayed.



(3) Click **Browse** in the **Firmware Upgrade** area. In the **Select** dialog box that appears, select the upgrade file package, for example, IPC_G6102 -XXXXX.zip, and then click **Open**.



- (4) Click **Upgrade**. You cannot operate on other pages during the upgrade process.
- (5) Wait till the upgrade is completed. A message appears to indicate successful upgrade and prompt you to log in again after the device restarts.

© 2014-2016, Zhejiang Uniview Technologies Co., Ltd. All Rights Reserved.

No part of this manual may be reproduced or transmitted in any form or by any means without prior written consent of Zhejiang Uniview Technologies Co., Ltd.

The information in this manual is subject to change without notice.