# HCMN-R2108.13.31.201120

# **Release Notes**

Zhejiang Uniview Technologies Co., Ltd

### HCMN-R2108.13.31.201120 Release Notes

**Keywords:** Version information, version upgrade

Abstract: This document provides detailed version information and upgrade procedure for

HCMN-R2108.13.31.201120.

#### Acronym:

Acronym	Full Name
IPC	IP Camra

### Content

1 Version Information	3
1.1 Version Number ·····	3
1.2 Release History ·····	3
1.3 Version Mapping Table·····	3
2 Feature Change Description	4
3 Version Upgrade Description · · · · · · · · · · · · · · · · · · ·	10
4 Version Upgrade Procedure ·····	10
4.1 Upgrade Overview·····	10
4.1.1 Version Upgrade Environment······	11
4.1.2 Version Upgrade Modes·····	11
4.2 Upgrade Procedure ·····	11
4.2.1 Upgrade Through the Web ······	11

### 1 Version Information

#### 1.1 Version Number

HCMN-R2108.13.31.201120

### 1.2 Release History

Table 1 Released versions

Version No.	Basic Version No.	Released On	Remarks
HCMN-R2108.13.31.201120	IPC_HCMN2108-B0012P22D1907	2020-12-29	Improved relese

### 1.3 Version Mapping Table

Table 2 Version mapping table

Product Mapping Item	Version No. (For External)
NVR	B3111.28.5.191031/B1217.3.0.191112

#### Table 3 Product models and corresponding versions

Product Series	IPC Series	
Series	IPC6222EI、IPC542E、IPC6322LR、IPC6322SR	
Models	IPC6222EI series:IPC6222EI-X22UP-C	
	IPC542E series : IPC542E-DLC-C	
	IPC6322LR series: IPC6322LR-X22-C、IPC6322LR-X33DU-C	
	IPC6322SR series: IPC6322SR-X22P-C、IPC6322SR-X33DUP-C	
Target file name	HCMN-R2108.13.31.201120.zip	

# 2 Feature Change Description

P30D1911:

None.

#### P22D1907:

Item	Feature	Description	
Sync with cloud server time  GA/T1400 protocol  Newly added features  Longitude and latitude  Box camera lens	cloud server	Support syncing camera time with cloud server.	
	1	<ol> <li>Add a platform communication type: GA/T1400(DFWL).</li> <li>Server ID will be required when GA/T1400(DFWL) is selected.</li> <li>The camera gets online on the VM after the parameters are configured.</li> </ol>	
		<ol> <li>Add longitude and latitude settings in System &gt; Device Info; add Device Latitude and Longitude Coordinates on OSD configurations page.</li> <li>For GPS-supported cameras, the coordinates on Device Info page can be configured on the condition that Sensing Data Source is set to Manual.</li> </ol>	
		Support zoom and focus by motorized zoom lens control of P-ZOOM, P-FOCUS and P-IRIS.	
Improved features	Intelligent server port	Intelligent server port range: 1-65535.	
	Server port	Server port range changes from 80-65535 to 1-65535.	
Deleted features	None	None	

P12D1907:

Item	Feature	Description
	Strong	IP camera requires a strong password
	password login	1. After default password is entered at first login, a pop-up window
		leads the user to change the password, and only accepts a strong password.
		2. Requires the user to change password if a weak or medium password is used to login.
		3. A strong password is required when changing password.
		4. Friendly password mode is removed.
		5. A strong password shall include at least nine characters comprising all
		three types: digits, letters, and special characters. Both uppercase and
Nowly added		lowercase letters are supported. 6. The default password changes to
Newly added features		123456 (admin was supported previously).
leatures	Alarm cleared	IP camera supports intrusion detection cleared and scene change alarm cleared
		Intrusion detection cleared: a red box shows after an object enters the
		area, and the box changes into green after the object leaves, and the
		camera reports alarm cleared.
		Scene change detection: after scene change is detected, the camera
		reports alarm cleared in 3 to 4 seconds.
	Mosaic privacy mask	Add mosaic in privacy mask style.
	BNC video OSD	Support OSD on BNC video. OSD info displays on the Web interface live
		view and BNC video simultaneously.
		Improved Storage Policy page:
	Storage Policy	Off changes to Alarm Recording Only
	page improved	Manual Storage changes to Manual and Alarm Recording
		Planned Storage changes to Scheduled and Alarm Recording
	Alarm	Alarm configuration page of both Smart and normal alarms improved
	configuration	Separate Rule Settings, Trigger Actions and Plan settings in the
Improved	page improved	configuration page.
features	Post-Record	The minimum Post-Record time changes to 5s.
reatares	time	The minimum Post-Record time changes from 30s to 5s, and the
		maximum remains 1800s.
		The main stream resolution can be changed independently
	Main stream	Previously, to change the resolution of main stream, the user should
	resolution	change the Capture Mode. Currently the resolution can be changed in
www.uniview.com		the Resolution drop down list. When connecting to a third-party
		platform, the resolution can also be changed on the platform.
Deleted	None	None
features		

P31D1904:

None.

P20D1904:

None.

#### P10D1904:

Item	Feature	Description
	PPPoE	Display the obtained IP address in PPPoE mode.
	SD Card	Support image storage to SD card:
		1、By default, 20% of the SD card capacity is allocated for image storage.
		2. Support the storage of scheduled snapshots and snapshots taken at
		set interval.
		3、Support the storage of alarm triggered snapshots.
		4、In Photo page, snapshots and smart snapshots are displayed in
		different directories.
	Port	Add manual port mapping
Newly	mapping	1、Mapping mode includes UPnP and Manual.
added		2、The UPnP mapping mode includes Auto and Manual. The port cannot
features		be configured in Auto UPnP mapping mode.
		3、If the mapping mode is Manual, only port configurations are
		displayed.
		4、If port mapping is disabled, all configurations will be hidden.
	Functions	1、Support H.265 video and G.711U audio without plugin.
	without	2、Display the status such as server status, SD card status, and port
	plugin	mapping status when the camera is operated on another web client.
	NAS	Support NAS storage :
		1、NAS and SD card are available as the storage medium.
		2、After configuring NAS server, the configurations must be saved
		before the server can be used.
Improved	Running	Support clearing the accumulated running time of the camera on NVR.
features	time	
Deleted features	None	None

#### P30D1812:

Item	Feature	Description
Newly added features	None	None
Improved features	Log	Includes IR cut switch count in logs to facilitate judgment on its service life.
Deleted features	None	None

P20D1812:

None.

#### P10D1812:

Item	Feature	Description
	Illegal login lock	Add illegal login lock on the Web interface. When enabled, the account will be locked after 5 consecutive wrong passwords.
Ni soudio sadal sal	NTP server port	NTP server port configurable.
Newly added features	Add trigger action for intelligent functions	Add SD card storage in alarm trigger actions.
	SDDP	Add <b>SDDP</b> and <b>Identify</b> settings in <b>Demo</b> page.
	Refresh <b>Storage</b> page	<b>Storage</b> page refreshes after the storage medium is formatted.
Improved	Intelligent snapshot	The resolution of intelligent functions triggered snapshots
features		can be configured.
Deleted features	None	None

P30D1809:

None.

P20D1809:

None.

#### P10D1809:

Item	Feature	Description
Newly added features	Alarm report to EZVMS over WAN	Alarm report to EZVMS over the WAN.
	Old password required when changing password	Old password is required when changing user password.
	SSL certificate signature algorithm change	The signature algorithm for SSL certificate changes from SHA-1 to SHA-2.
	QoS	Support QoS.
	Open source software licenses	Add open source software licenses on the Basic Info page of Web interface.
Improved features	Record IP and port of operation source in logs	When configuring or managing IPC on platform, NVR or IPC Web interface, the IP address and port number of the operation source will be recorded in IPC logs.
Deleted features	None	None

#### P30D1806:

Item	Feature	Description
Newly added features	Initial release	IPC6322LR-X33DU-C、IPC6322SR-X33DUP-C
Improved features	None	None
Deleted features	None	None

#### P20D1806:

Item	Feature	Description
Newly added features	Privacy policy	Show privacy policy at user's first login.
Improved features	None	None
Deleted features	None	None

#### P10D1806:

Item	Feature	Description
Newly added features	Onvif Profile T	Profile T supported.
Improved features	Add device by scanning without cloud account	With a strong device password, Quick Add allows you to add device by scanning QR code without a cloud account.
	Improved people counting&face detection configuration	<ol> <li>In people counting configuration, the improved interface allows you to set the max. /min. object size by drawing.</li> <li>Inface detection configuration, the improved interface allows you to set themin. pupillary distance by drawing.</li> </ol>
Deleted features	None	None

#### D1806:

Item	Feature	Description
	Add One-Click Focus	For camera modules, add One-Click Focus (Locked) in Focus Mode;
Newly added	(Locked) in Focus	when the image scene is changed to Road Highlight Compensation
features	Mode	(HLC), One-Click Focus (Locked) is the default option. ( IPC_Q1201 ,
		IPC_HCM2103 , IPC_HCM2108)
	Four-corner frame	The face detection frame is changed from full frame to four-corner
	for face detection	frame.
Improved	Add condition of use	When the capture mode is more than 30 frames per sec, U-Code cannot
features	for U-Code	be configured for main stream, sub stream and third stream.
	More live view	Up to 35 concurrent live view windows are supported on the same PC.
	channels	
Deleted	Delete face tracking	After enabling face detection and intelligent mark, the target is tracked
features	line	by detection frame, with the tracking line deleted.

P30D1803:

None.

#### P20D1803:

Item	Feature	Description
Newly added features	Live view without plugin	Play H.264 video without plug-in.
	New port mapping type	Added the HTTPS port on the port mapping page .
	New protocol	SNMP
Improved	SD card recording	Fast forward/rewind, and control progress by dragging the
features	playback	timeline.
Deleted features	None	None

#### P10D1803:

Item	Feature	Description
Newly added features	New smart features	Object left behind and object removed.
Improved features	Snapshot resolution	Snapshot resolution selectable.
Deleted features	Duration	Deleted the Duration parameter from the Motion Detection page.
	Original Image Clarity	Original Image Clarity is deleted from image parameters.

# 3 Version Upgrade Description

None.

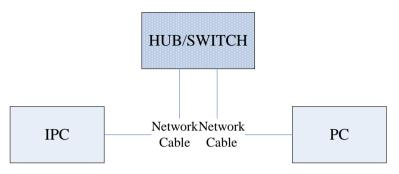
# 4 Version Upgrade Procedure

### 4.1 Upgrade Overview

#### 4.1.1 Version Upgrade Environment

#### 1. Network Architecture for Upgrade

Figure 1 Network architecture



As shown in this figure, the version files are stored on the PC that is connected to the IPCs through the network.

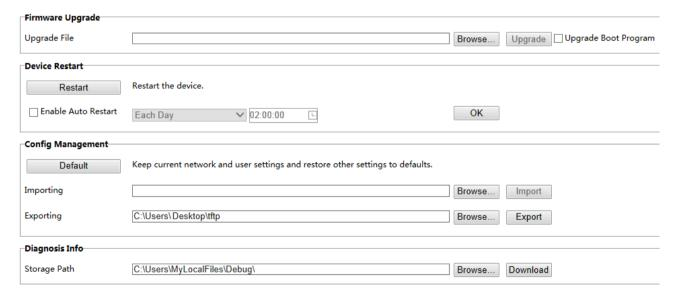
#### 4.1.2 Version Upgrade Modes

You can upgrade through the Web.

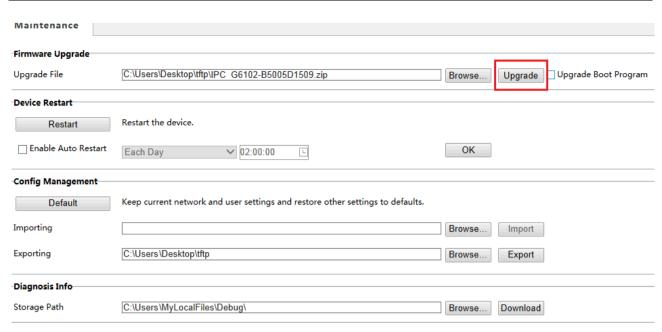
#### 4.2 Upgrade Procedure

#### 4.2.1 Upgrade Through the Web

- (1) Log in to the Web interface as **admin** (default password:123456).
- (2) Click **System > Maintenance**. The **Maintenance** page is displayed.



- (3) Click **Browse** in the **Firmware Upgrade** area. In the **Select** dialog box that appears, select the upgrade file package, for example, IPC\_HCMN2108-XXXXX.zip, and then click **Open**.
- (4) Click **Upgrade**. You cannot operate on other pages during the upgrade process.



(5) Wait till the upgrade is completed. A message appears to indicate successful upgrade and prompt you to log in again after the device restarts.

© 2014-2020, Zhejiang Uniview Technologies Co., Ltd. All Rights Reserved.

No part of this manual may be reproduced or transmitted in any form or by any means without prior written consent of Zhejiang Uniview Technologies Co., Ltd.

The information in this manual is subject to change without notice.