IPC_HCMN2105-B0006P10D1702 Release Notes

Zhejiang Uniview Technologies Co., Ltd

IPC_HCMN2105-B0006P10D1702 Release Notes

Keywords: Version information, version upgrade

Abstract: This document provides detailed version information and upgrade procedure for

IPC_HCMN2105-B0006P10D1702.

Acronym:

| Acronym | Full Name |
|---------|-----------|
| IPC | IP Camra |

Content

| 1 Version Information | 3 |
|--|---|
| 1.1 Version Number ····· | 3 |
| 1.2 Release History ····· | 3 |
| 1.3 Version Mapping Table····· | 3 |
| 2 Feature Change Description | 3 |
| 3 Version Upgrade Description ····· | 4 |
| 4 Version Upgrade Procedure ····· | 4 |
| 4.1 Upgrade Overview····· | 4 |
| 4.1.1 Version Upgrade Environment····· | 4 |
| 4.1.2 Version Upgrade Modes····· | 5 |
| 4.2 Upgrade Procedure ····· | 5 |
| 4.2.1 Upgrade Through the Web ······ | 5 |

1 Version Information

1.1 Version Number

IPC_HCMN2105-B0006P10D1702

1.2 Release History

Table 1 Released versions

| Version No. | Basic Version No. | Released On | Remarks |
|----------------------------|----------------------------|-------------|-----------------|
| IPC_HCMN2105-B0006P10D1702 | IPC_HCMN2105-B0005P20D1611 | 2017-5-5 | Improved relese |

1.3 Version Mapping Table

Table 2 Version mapping table

| Product Mapping Item | Version No. (For External) | |
|----------------------|----------------------------|--|
| NVR | B3121 | |

Table 3 Product models and corresponding versions

| Product Series | IPC Series |
|------------------|--|
| Series | IPC6258SR,IPC6858SR,IPC268ER9,IPC3238ER3,IPC568E |
| Models | IPC6258SR series: IPC6258SR-X22P |
| | IPC6858SR series: IPC6858SR-X22 |
| | IPC3238ER3 series: IPC3238ER3-DVZ |
| | IPC568E series: IPC568E-G |
| | IPC268ER9 series: IPC268ER9-DZ |
| Target file name | IPC_HCMN2105-B0006P10D1702.zip |

2 Feature Change Description

P10D1702:

| Item | Feature | Description |
|-----------------------------------|-------------------------|---|
| Newly added features | LAPI interface | Added LAPI interfaces for alarm output status, device time, device info, live video URL and preset |
| | IPC email encryption | Added STARTTLS encryption mode |
| | suppress WDR stripes | suppress WDR stripes of indoor light environment |
| Improved features Ne ico E-n Pec | Watermark | Supports H.264/H.265, compatible with NVR |
| | Uniform OSD styles | Offers uniform OSD styles: OSD size (X-large, large, medium, small, FontSize: 0, 1, 2, 3); Min. Margin (Non, Single, Double, Margin: 0, 1, 2), Background Effect (Background, Stroke, Hollow, Normal, FontStyle: 0, 1, 2, 3), among which the dot-matrix library only supports Background and Normal (FontStyle: 0, 3). |
| | New toolbar icons | Uses new icons for video toolbar |
| | E-mail | All ordinary alarm support linkage Email |
| | People counting | When connected to NVR, OSD and reset operations performed on NVR can be synchronized to IPC. |
| Deleted features | None | None |

3 Version Upgrade Description

Reversion to P10D1604 or earlier is not allowed once the firmware is upgraded to P12D1611 or later. Contact our technical support if reversion is necessary in an exceptional case.

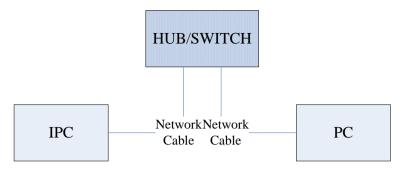
4 Version Upgrade Procedure

4.1 Upgrade Overview

4.1.1 Version Upgrade Environment

1. Network Architecture for Upgrade

Figure 1 Network architecture



As shown in this figure, the version files are stored on the PC that is connected to the IPCs through the network.

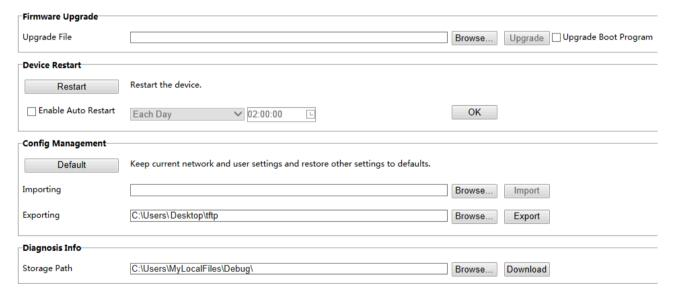
4.1.2 Version Upgrade Modes

You can upgrade through the Web.

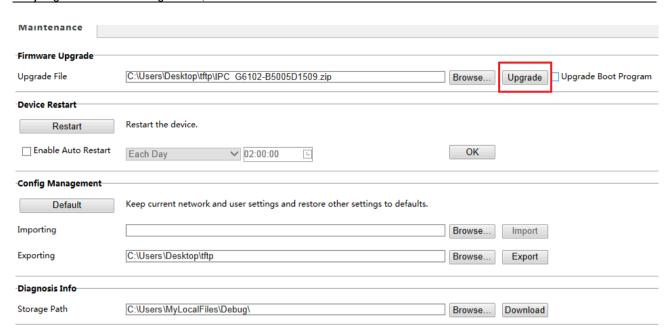
4.2 Upgrade Procedure

4.2.1 Upgrade Through the Web

- (1) Log in to the Web interface as **admin** (default password:123456).
- (2) Click System > Maintenance. The Maintenance page is displayed.



- (3) Click **Browse** in the **Firmware Upgrade** area. In the **Select** dialog box that appears, select the upgrade file package, for example, IPC_HCMN2101-XXXXX.zip, and then click **Open**.
- (4) Click **Upgrade**. You cannot operate on other pages during the upgrade process.



(5) Wait till the upgrade is completed. A message appears to indicate successful upgrade and prompt you to log in again after the device restarts.

 $\hbox{@}$ 2014-2017, Zhejiang Uniview Technologies Co., Ltd. All Rights Reserved.

No part of this manual may be reproduced or transmitted in any form or by any means without prior written consent of Zhejiang Uniview Technologies Co., Ltd.

The information in this manual is subject to change without notice.