IPC_Q1201-B5019P20D1702 Release Notes

Zhejiang Uniview Technologies Co., Ltd

IPC_Q1201-B5019P20D1702 Release Notes

Keywords: Version information, version upgrade

Abstract: This document provides detailed version information and upgrade procedure for

IPC_Q1201-B5019P20D1702.

Acronym:

Acronym	Full Name
IPC	IP Camra

Content

1 Version Information	3
1.1 Version Number ·····	3
1.2 Release History ·····	3
1.3 Version Mapping Table·····	3
2 Feature Change Description	4
3 Version Upgrade Description ·····	5
4 Version Upgrade Procedure ·····	5
4.1 Upgrade Overview·····	5
4.1.1 Version Upgrade Environment·····	6
4.1.2 Version Upgrade Modes······	6
4.2 Upgrade Procedure ······	6
4.2.1 Upgrade Through the Web ······	6

1 Version Information

1.1 Version Number

IPC_Q1201-B5019P20D1702

1.2 Release History

Table 1 Released versions

Version No.	Basic Version No.	Released On	Remarks
IPC_Q1201-B5019P20D1702	IPC_Q1201-B5019P11D1702	2017-5-31	improved release

1.3 Version Mapping Table

Table 2 Version mapping table

Product Mapping Item	Version No. (For External)
NVR	B3121

Table 3 Product models table

Product Series	IPC Series	
Series	IPC562E, IPC3231ER, IPC3234SR, IPC2322EBR, IPC2324EBR, IPC262ER9, IPC262EFW, IPC3232ER3	
	IPC562E series:IPC562E-DUG	
	IPC3231ER series:IPC3231ER-DV	
	IPC3234SR series:IPC3234SR-DV, IPC3234SR3-DVZ28	
Madala	IPC2322EBR series: IPC2322EBR-DPZ28	
Models	IPC2324EBR series: IPC2324EBR-DPZ28, IPC2324EBR-DP	
	IPC3232ER3 series: IPC3232ER3-DUVZ ,IPC3232ER3-DVZ28,IPC3232ER3-DUV	
	IPC262ER9 series: IPC262ER9-DUZ, IPC262ER9-X10DU	
	IPC262EFW series:IPC262EFW-DUZ	
Target file name	IPC_Q1201-B5019P20D1702.zip	

2 Feature Change Description

P20D1702:

Item	Feature	Description
Newly added features	More languages	Traditional Chinese, Italian, Dutch, French, Russian, and Hebrew.
Improved features	None	None
Deleted features	None	None

P11D1702:

Item	Feature	Description
	LAPI interface	Added LAPI interfaces for alarm output status, device time, device
		info, live video URL and preset
	IPC email	Added STARTTLS encryption mode
	encryption	ridaed 31/100 File Typion mode
Newly added	Defocus	
features	detection and	Added defocus detection and scene change detection for
	scene change	products without PTZ.
sup	detection	
	suppress	suppress WDR stripes of indoor light environment
	WDR stripes	
Watermark	Watermark	Supports H.264/H.265, compatible with NVR
		Offers uniform OSD styles: OSD size (X-large, large, medium, small,
	Uniform OSD styles Improved	FontSize: 0, 1, 2, 3); Min. Margin (Non, Single, Double, Margin: 0, 1,
		2), Background Effect (Background, Stroke, Hollow, Normal,
Improved		FontStyle: 0, 1, 2, 3), among which the dot-matrix library only
features		supports Background and Normal (FontStyle: 0, 3).
leatares	New toolbar	Uses new icons for video toolbar
icons E-mail People counting	icons	
	All ordinary alarm support linkage Email	
	People	When connected to NVR, OSD and reset operations performed on
	counting	NVR can be synchronized to IPC.
Deleted features	None	None

3 Version Upgrade Description

- Version B5010D1510 supports normal upgrade.B5010D1510 and later versions cannot be downgraded to earlier versions, e.g., B5009D1509. If version downgrade is really required, contact our customer service staff.
- 2. Reversion to P10D1604 or earlier is not allowed once the firmware is upgraded to P12D1611 or later. Contact our technical support if reversion is necessary in an exceptional case.

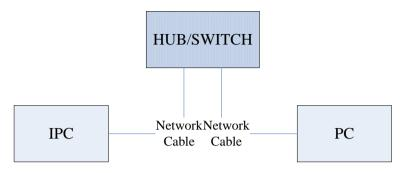
4 Version Upgrade Procedure

4.1 Upgrade Overview

4.1.1 Version Upgrade Environment

1. Network Architecture for Upgrade

Figure 1 Network architecture



As shown in this figure, the version files are stored on the PC that is connected to the IPCs through the network.

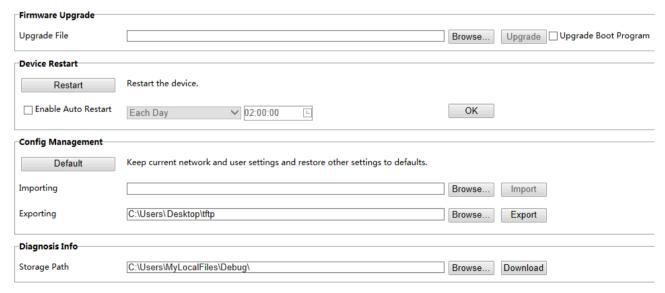
4.1.2 Version Upgrade Modes

You can upgrade through the Web.

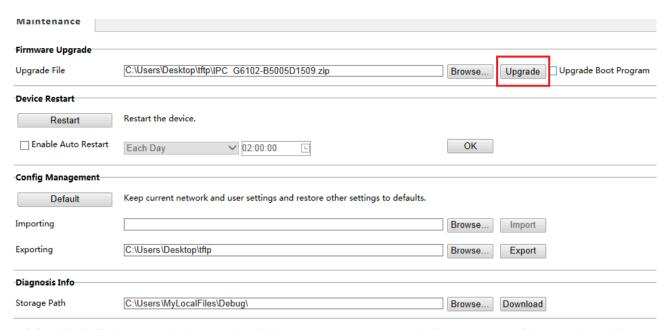
4.2 Upgrade Procedure

4.2.1 Upgrade Through the Web

- (1) Log in to the Web interface as **admin** (default password: 123456).
- (2) Click **Setup > Maintenance > Device Maintenance**. The **Device Maintenance** page is displayed.



- (3) Click **Browse** in the **Firmware Upgrade** area. In the **Select** dialog box that appears, select the upgrade file package, for example, IPC_Q1201-XXXXX.zip, and then click **Open**.
- (4) Click **Upgrade**. You cannot operate on other pages during the upgrade process.



(5) Wait till the upgrade is completed. A message appears to indicate successful upgrade and prompt you to log in again after the device restarts.

© 2014-2017, Zhejiang Uniview Technologies Co., Ltd. All Rights Reserved.

No part of this manual may be reproduced or transmitted in any form or by any means without prior written consent of Zhejiang Uniview Technologies Co., Ltd.

The information in this manual is subject to change without notice.